MOVE THE WORLD FORW>RD MITSUBISHI HEAVY INDUSTRIES GROUP

FY2020 Financial Results and 2021 Medium-Term Business Plan Progress

May 10, 2021



© MITSUBISHI HEAVY INDUSTRIES, LTD. All Rights Reserved.



I. FY2020 Financial Results

- Financial Results Overview
- Financial Position Overview
- Cash Flows
- Results by Segment
 - Order Intake & Backlog
 - Revenue
 - Profit from Business Activities
- Profit Bridge
- COVID-19 Impact
- Summary

II. FY2021 Forecast

- Targets and Main Actions
- Forecast Overview
- Forecast by Segment

III. 2021 MTBP Progress

- Energy Transition
- New Mobility & Logistics
- Strengthen Profitability
- Social Responsibility and Community Engagement

IV. Summary

V. Appendix A FY2020 Financial Results

VI. Appendix B 2021 MTBP Progress

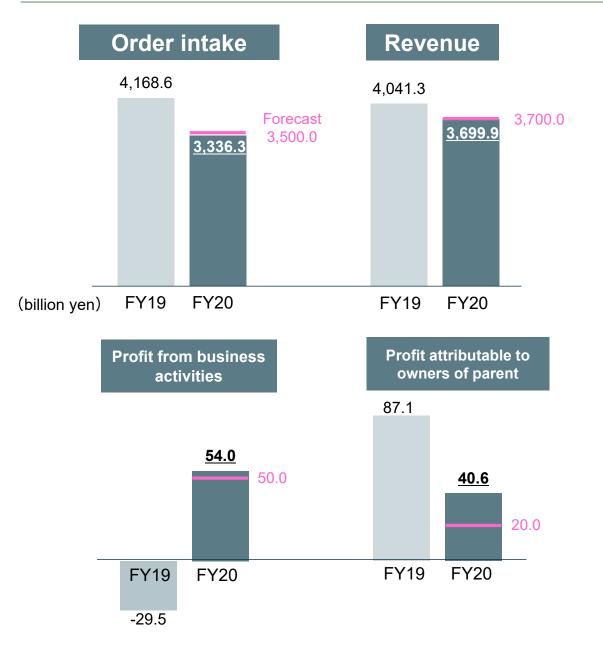
MOVE THE WORLD FORW>RD

MITSUBISHI HEAVY INDUSTRIES GROUP

I. FY2020 Financial Results

Financial Results Overview





Order intake and revenue

Order intake and revenue were both generally according to plan

- Nuclear Power and Defense & Space showed strong performance
- Logistics, Thermal & Drive Systems exceeded the forecast due to steady market recovery
- Energy Systems and Plants & Infrastructure Systems saw some push-outs to FY21 caused by COVID-19

Profit

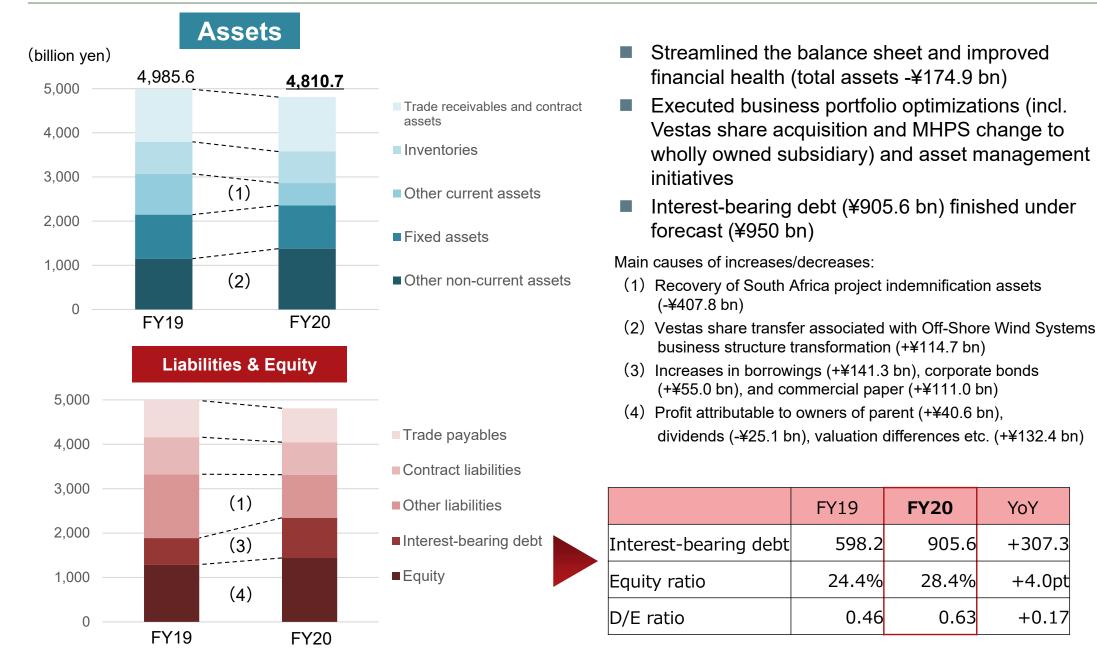
Both profit from business activities and profit attributable to owners of parent finished strong exceeding the forecast



								(b	illion yen)
			(1)			(2)	(1) -	(2)
	FY20 (Profit margin)	19	FY2((Profit margir		Yo	Y	SpaceJet	Businesse Space (Profit margin)	Jet
Order intake		4,168.6		3,336.3	-832.3	(-20.0%)	-		3,336.3
Revenue		4,041.3		3,699.9	-341.4	(-8.4%)	-		3,699.9
Profit from business activities	(-0.7%)	-29.5	(1.5%)	54.0	+83.5	-	-116.2	(4.6%)	170.3
Profit attributable to owners of parent	(2.2%)	87.1	(1.1%)	40.6	-46.5	(-53.4%)	-83.2	(3.3%)	123.9
ROE		6.6%		3.1%	-3.5pt		-	-	
EBITDA	(2.8%)	115.1	(5.2%)	193.3	+78.2	(+68.0%)	-115.9	(8.4%)	309.2
Free cash flow		212.9		-277.1	-490.0	-	-129.4		-147.7

Financial Position Overview





+0.17



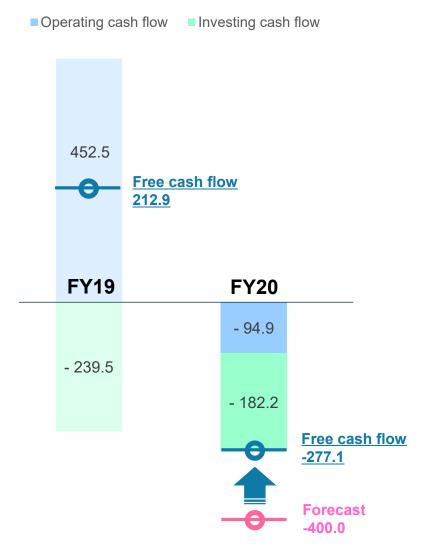
			(billion yen)
	FY19	FY20	YoY
Trade receivables and contract assets	1,188.0	1,234.1	+46.1
Inventories	726.2	713.4	-12.8
Other current assets	924.2	507.0	-417.2
(Cash and cash equivalents)	(281.6)	(245.4)	(-36.2)
Total fixed assets	996.3	978.9	-17.4
Other non-current assets	1,150.8	1,377.1	+226.3
Total assets	4,985.6	4,810.7	-174.9

Trade payables	824.0	763.7	-60.3
Contract liabilities	835.4	731.8	-103.6
Other liabilities	1,437.8	970.1	-467.7
Interest-bearing debt	598.2	905.6	+307.4
Equity	1,290.0	1,439.3	+149.3
(Equity attributable to owners of the parent)	(1,218.3)	(1,366.3)	(+148.0)
Total liabilities and equity	4,985.6	4,810.7	-174.9

Cash Flows



(billion yen)



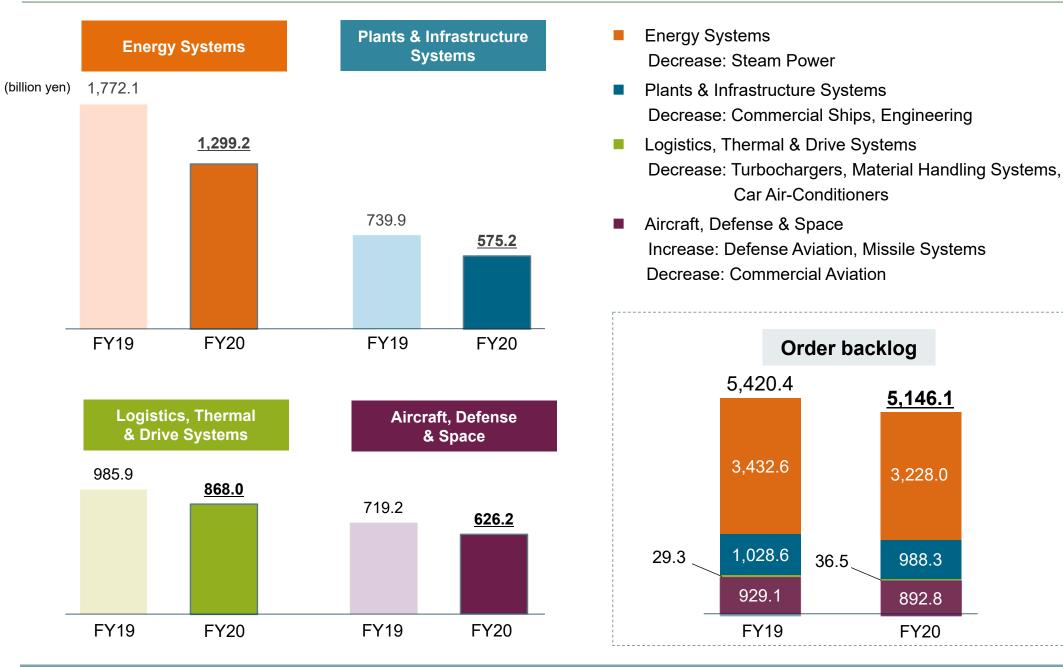
- Free cash flow
 Improved ¥122.9 bn vs. the forecast (-¥400 bn)
 - Operating cash flow Working capital initially increased* but improved vs. the forecast due to advances received

*Causes of working capital increases:

- Decreased cash inflows in Commercial Aviation due to lower revenues caused by COVID-19
- Increased cash outflows in Energy Systems and Plants & Infrastructure Systems from construction work progress in line with advances received in previous fiscal years
- Investing cash flow

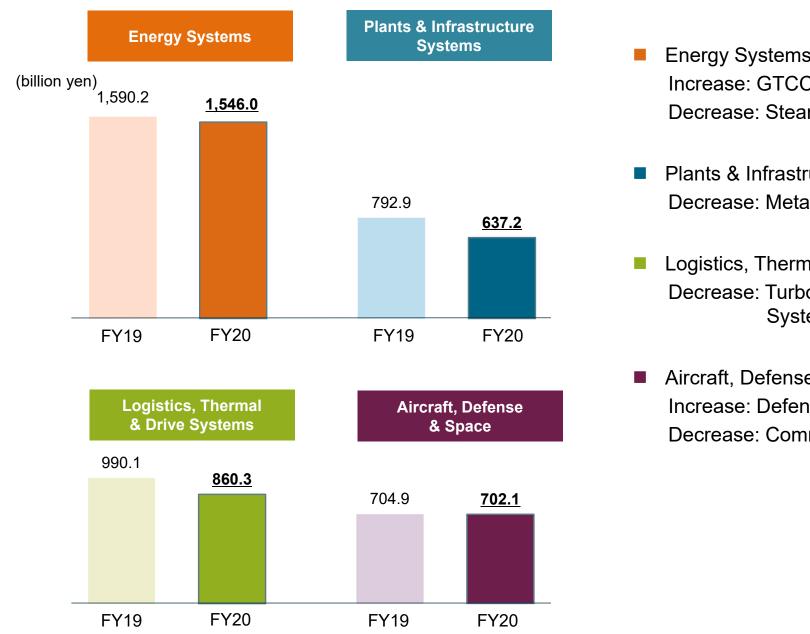
Despite expenditures related to CRJ acquisition, the decrease in SpaceJet investment and cash flow produced by asset sales contributed to curbing total investment cash outflows

Order Intake & Order Backlog by Segment



Revenue by Segment

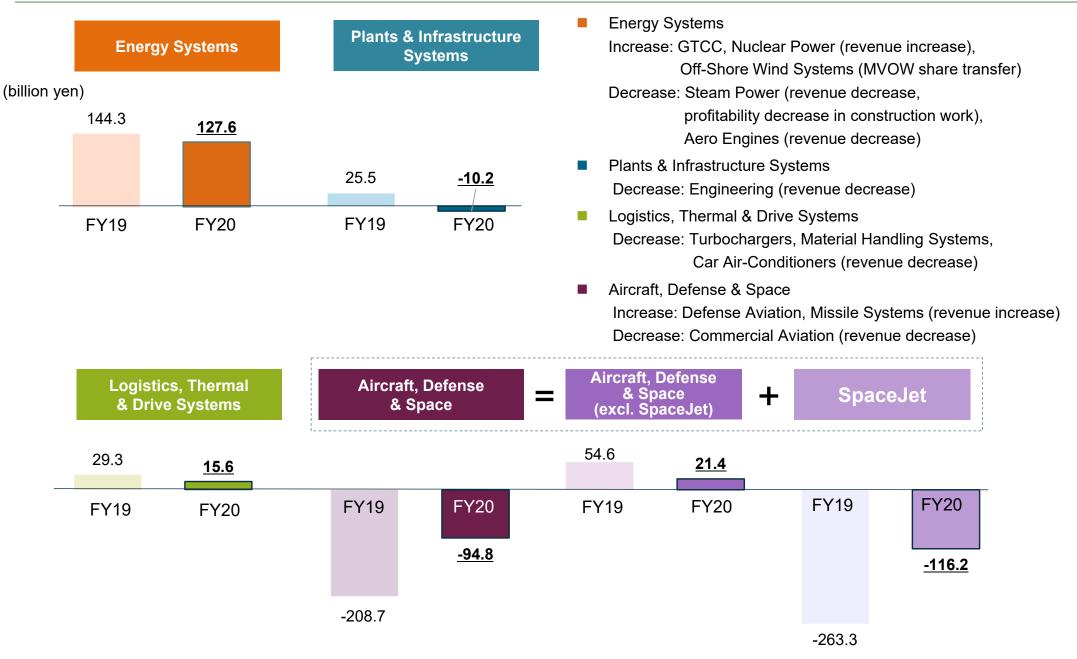




- Energy Systems Increase: GTCC, Nuclear Power Decrease: Steam Power, Aero Engines
- Plants & Infrastructure Systems Decrease: Metals Machinery, Engineering
- Logistics, Thermal & Drive Systems
 Decrease: Turbochargers, Material Handling Systems, Car Air-Conditioners
- Aircraft, Defense & Space
 Increase: Defense Aviation, Missile Systems
 Decrease: Commercial Aviation

Profit from Business Activities by Segment

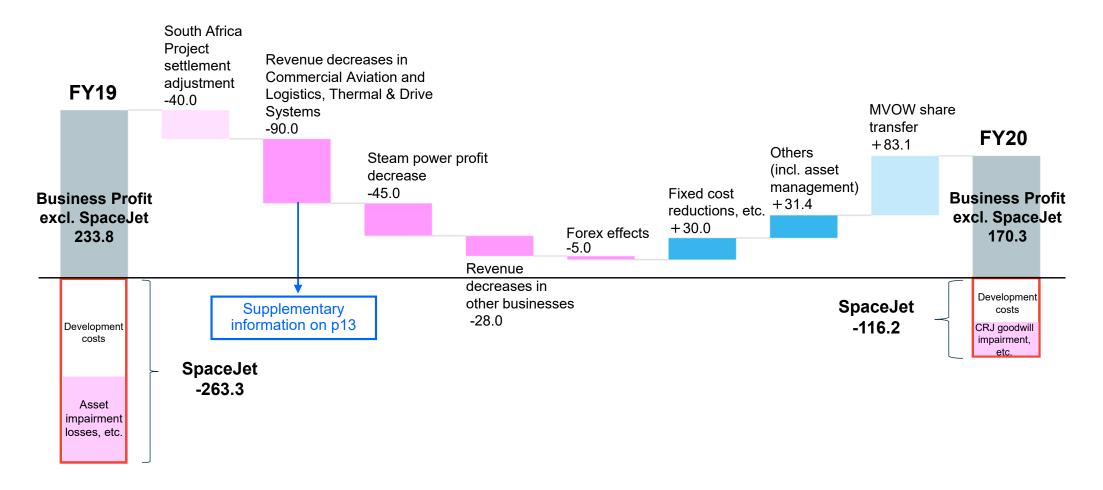




Profit Bridge

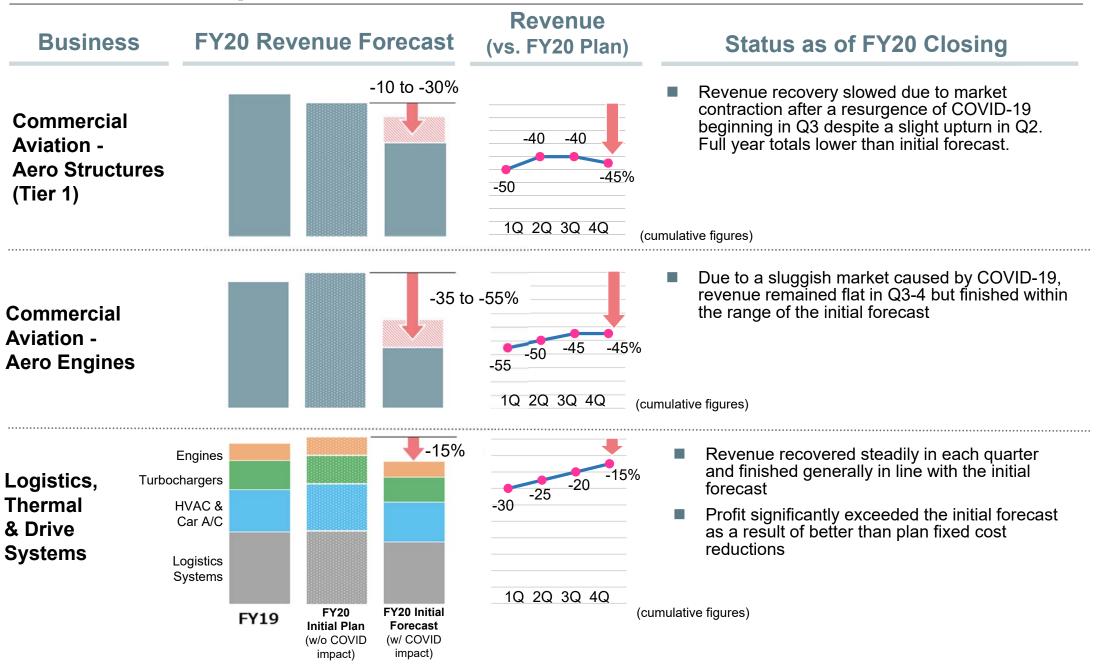


- COVID-19 impact: Recovery seen in Logistics, Thermal & Drive Systems after bottoming out in Q1. Commercial Aviation recovery slowed due to market contraction after a resurgence of COVID-19 beginning in Q3.
- Combatting COVID-19 downturn: Improvements from fixed cost reductions and asset management exceeded the initial target of ¥45.0 bn
- SpaceJet: Losses (¥116.2 bn) finished slightly less than the forecast (¥120.0 bn)



COVID-19 Impact







- Achieved profit forecast
 - Profit from business activities and profit attributable to owners of parent both exceeded the forecast
 - Strong profits from GTCC, Nuclear Power, Logistics, Thermal & Drive Systems, and Defense & Space despite both positive and negative nonrecurring items
- Financial position
 - Streamlined the balance sheet and moved forward with asset optimization
 - Interest-bearing debt and D/E ratio improved vs. the forecast
- Business portfolio
 - Optimizing the business portfolio to focus on company strengths (Optimization of Off-Shore Wind Systems, sale of Machine Tools business,

acquisition of Naval and Governmental Ships business, and sale of Koyagi Shipyard)

 Made mid- to long-term investments in the Energy Transition space, a strategic growth area for MHI Group. This included start-up investment and participation in international development projects.

MOVE THE WORLD FORW>RD MITSUBISHI HEAVY INDUSTRIES GROUP

II. FY2021 Forecast

Regarding forward-looking statements:

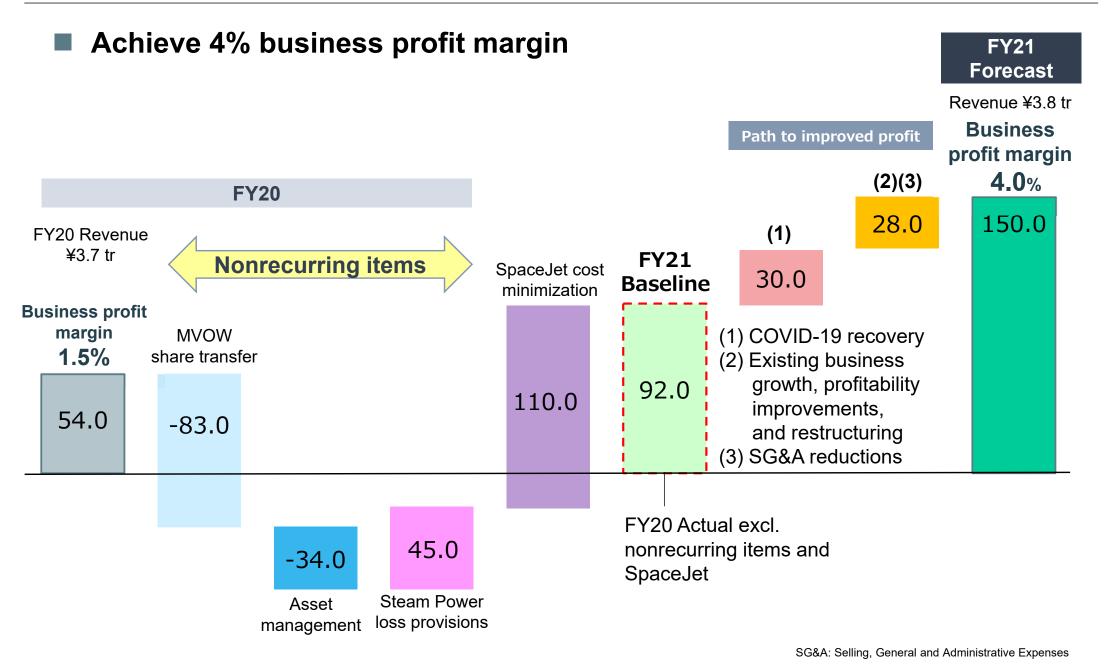
The forward-looking statements contained in these materials are based on judgments made in accordance with information available at the time of creation and include risks and uncertainties. As such, investors are recommended not to depend solely on these projections when making investment decisions. Actual results may vary significantly from these projections due to a number of factors, including but not limited to: economic trends affecting the Company's business environment, currency exchange rate fluctuations, and stock market trends in Japan. These financial projections should not be construed in any way as a guarantee by the Company.



	FY2020	FY2021	2021 MTBP FY2023
Revenue	¥3.7 tr	¥3.8 tr	¥4.0 tr
Business profit margin	1.5%	4%	7%
ROE	3.1%	7%	12%
Total assets	¥4.8 tr	¥4.7 tr	¥4.5 tr
Interest-bearing debt	¥0.9 tr	¥0.9 tr	¥0.9 tr
Equity	¥1.4 tr	¥1.5 tr	¥1.5 tr
D/E Ratio	0.6	0.6	0.6
Shareholder equity ratio	28%	30%	33%
Dividend per share	¥75	¥90	¥160

FY2021 Targets and Main Actions







(billion yen)

	FY2020 Actual		FY2021 Forecast		YoY	
	(profit margin)		(profit margin)			(profit margin)
Order intake		3,336.3		3,600.0	+263.7	(+7.9%)
Revenue		3,699.9		3,750.0	+50.1	(+1.4%)
Profit from business activities	(1.5%)	54.0	(4.0%)	150.0	+96.0	(+177.4%)
Profit attributable to owners of parent	(1.1%)	40.6	(2.4%)	90.0	+49.4	(+121.5%)

ROE		3.1%		6.5%	+3.4pt	-
EBITDA	(5.2%)	193.3	(7.5%)	280.0	+86.7	(+44.8%)

FCF	-277.1	0.0	+277.1	-

Dividende	75 yen	90 yen
Dividends	Interim: 0 yen	Interim: 45 yen
	Final: 75 yen	Final: 45 yen

Exchange rate assumptions USD 1.00 = ¥110 EUR 1.00 = ¥130

Undetermined foreign currency amounts USD 3.3 bn EUR 0.5 bn



(billion yen)

	Order intake				Revenue		Profit from business activities		
	FY20 Actual	FY21 Forecast	YoY	FY20 Actual	FY21 Forecast	YoY	FY20 Actual	FY21 Forecast	YoY
Energy Systems	1,299.2	1,400.0	+100.8	1,546.0	1,600.0	+54.0	127.6	100.0	-27.6
Plants & Infrastructure Systems	575.2	700.0	+124.8	637.2	650.0	+12.8	-10.2	20.0	+30.2
Logistics, Thermal & Drive Systems	868.0	950.0	+82.0	860.3	950.0	+89.7	15.6	30.0	+14.4
Aircraft, Defense & Space	626.2	600.0	-26.2	702.1	600.0	-102.1	-94.8	20.0	+114.8
Others	-32.4	-50.0	-17.6	-45.7	-50.0	-4.3	15.8	-20.0	-35.8
Total	3,336.3	3,600.0	+263.7	3,699.9	3,750.0	+50.1	54.0	150.0	+96.0

MOVE THE WORLD FORW>RD MITSUBISHI HEAVY INDUSTRIES GROUP

III. 2021 MTBP Progress

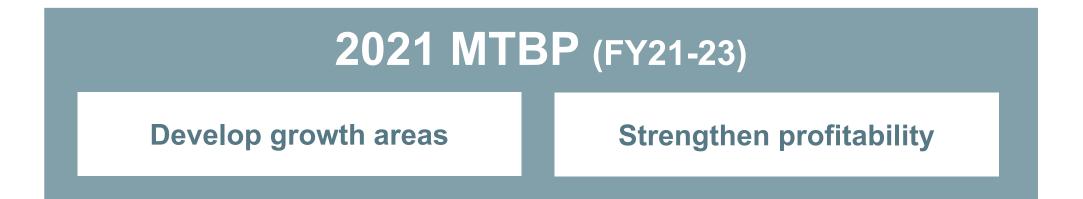
© MITSUBISHI HEAVY INDUSTRIES, LTD. All Rights Reserved.

MHI Group Mission



Integrate cutting-edge technology into expertise built up over many years to provide solutions to the world's most pressing issues and provide better lives





Growth -New business revenue-100 billion yen by FY23 1 trillion yen by FY30 **Profitability** Business profit margin 7% ROE 12%

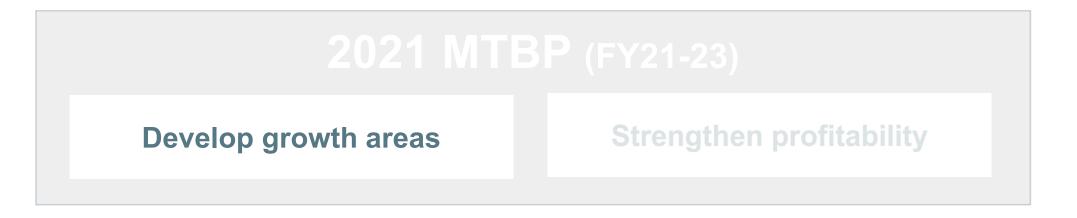
Dividends

Record-high dividend per share

Financial stability

Total assets turnover 0.9 Maintain current level of interest-bearing debt





Growth -New business revenue-100 billion yen by FY23 1 trillion yen by FY30

MOVE THE WORLD FORW>RD MITSUBISHI HEAVY INDUSTRIES GROUP

Energy Transition

Decarbonization is accelerating around the World



	2030 GHG Emissions	Carbon Neutrality Target
Japan	-46% (vs. 2013 levels)	2050
USA	-50-52% (vs. 2005 levels)	-
China	-65% (vs. 2005 levels per unit GDP)	2060
EU	-55% (vs. 1990 levels)	2050
UK	-78% (vs. 1990 levels by 2035)	2050

Combine MHI Group's wide-ranging technologies to overcome challenges and help achieve the world's ambitious decarbonization targets

GHG: Greenhouse Gases



Build an innovative solutions ecosystem to realize a carbon neutral future

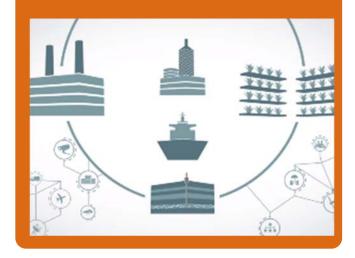




Build a hydrogen solutions ecosystem



Build a CO₂ solutions ecosystem





Decarbonize existing infrastructure



Build a hydrogen solutions ecosystem



Build a CO₂ solutions ecosystem





Stabilize power supplies and minimize costs to the broader community by effectively utilizing existing infrastructure during the expansion of renewable energy

Renewable Energy

- Carbon-free energy
- Large fluctuations in power supply (short- and long-term)





Energy Storage

- Carbon-free energy
- Compensate for power supply fluctuations (short-term)

Nuclear Power

- Carbon-free energy
- Stable power supply



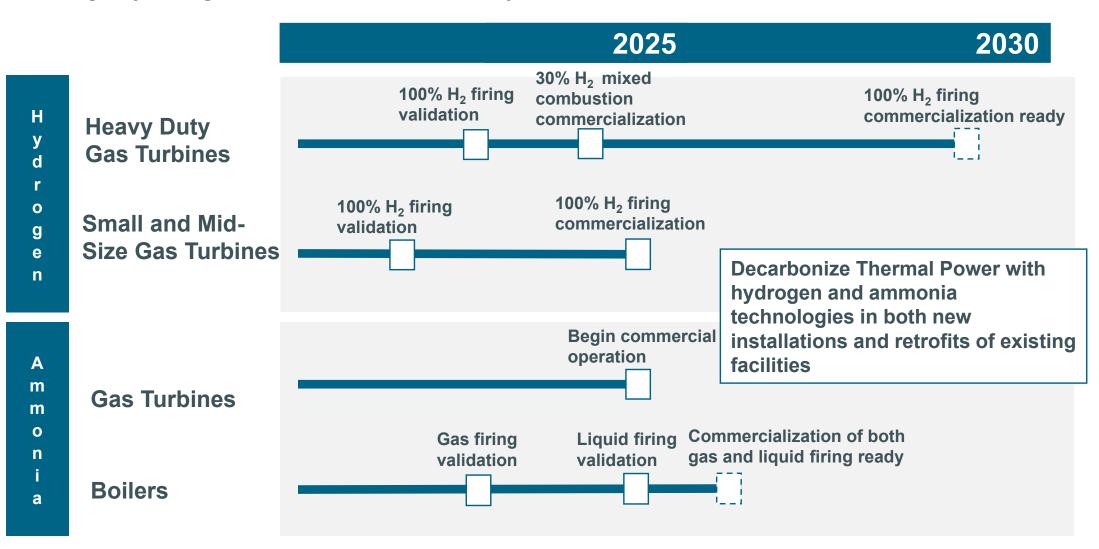


Thermal Power

- Decarbonization (hydrogen and CO₂ capture)
- Compensate for power supply fluctuations (long-term)



Validate and begin commercializing carbon-free power generation using hydrogen and ammonia by 2025





Completed integration of development processes from R&D to validation and testing on in-house equipment

Technical validation on in-house facilities

JAC-class (heavy duty GT) demonstration plant validation testing facility



Hydrogen loader





Hydrogen production test equipment



Increase reliability through validation testing and apply to commercialization

Mitsubishi Power Takasago Works









Premix combustor (DLN)

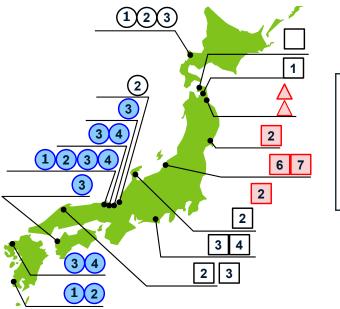
Multi-cluster combustor

30

Nuclear Power Contributions to Carbon Neutrality

- Supporting restart efforts for existing plants, building Specialized Security Facilities (SSF), and completing the nuclear fuel cycle
- Develop and commercialize a next-generation light water reactor with the world's highest level of safety

Status of Plant Restarts



PWR	C
BWR	
Fuel Reprocessing	$\overline{\wedge}$
Plant	
Restart Planned	
Construction Permission	on
Obtained	

New Light Water Reactor



- Reinforce safety measures and increase resilience to natural disasters
- Introduce new safety concepts leveraging cutting-edge technology



- Supporting restart efforts for 12 PWRs and working to support restart of other plants including BWRs
- Working to complete construction of a nuclear fuel reprocessing and MOX processing plant as the lead company

© MITSUBISHI HEAVY INDUSTRIES, LTD. All Rights Reserved.

Specialized Security Facilities (SSF): Large-scale facilities isolated from the main plant used to safely shut down a reactor in the event of a severe security incident



Decarbonize existing infrastructure



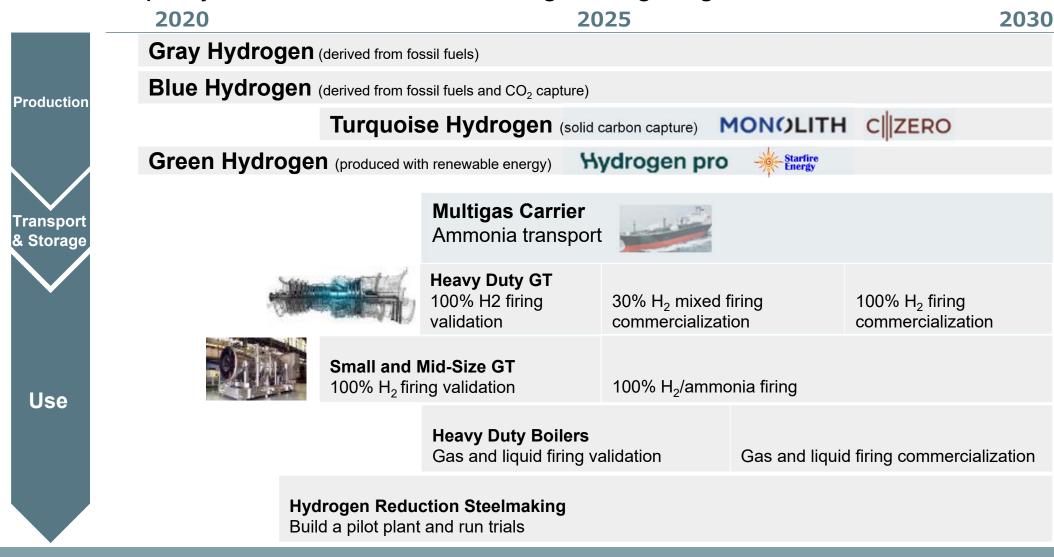
Build a hydrogen solutions ecosystem



Build a CO₂ solutions ecosystem

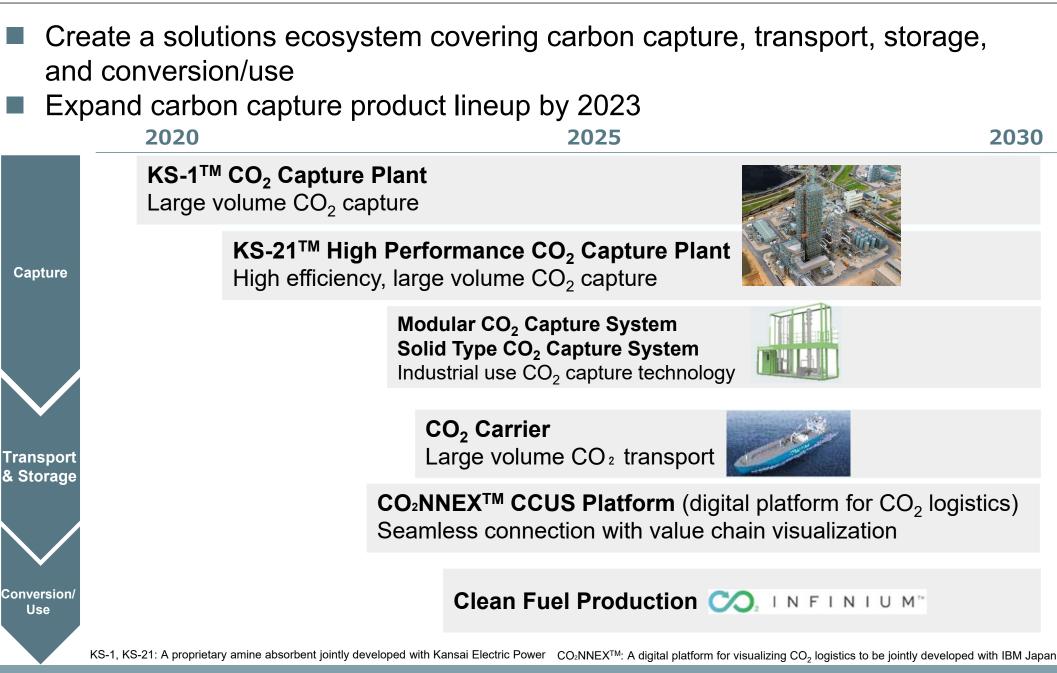


- Create a solutions ecosystem covering production, transport, storage, and use
- Develop key decarbonization technologies targeting 2025



© MITSUBISHI HEAVY INDUSTRIES, LTD. All Rights Reserved.

33

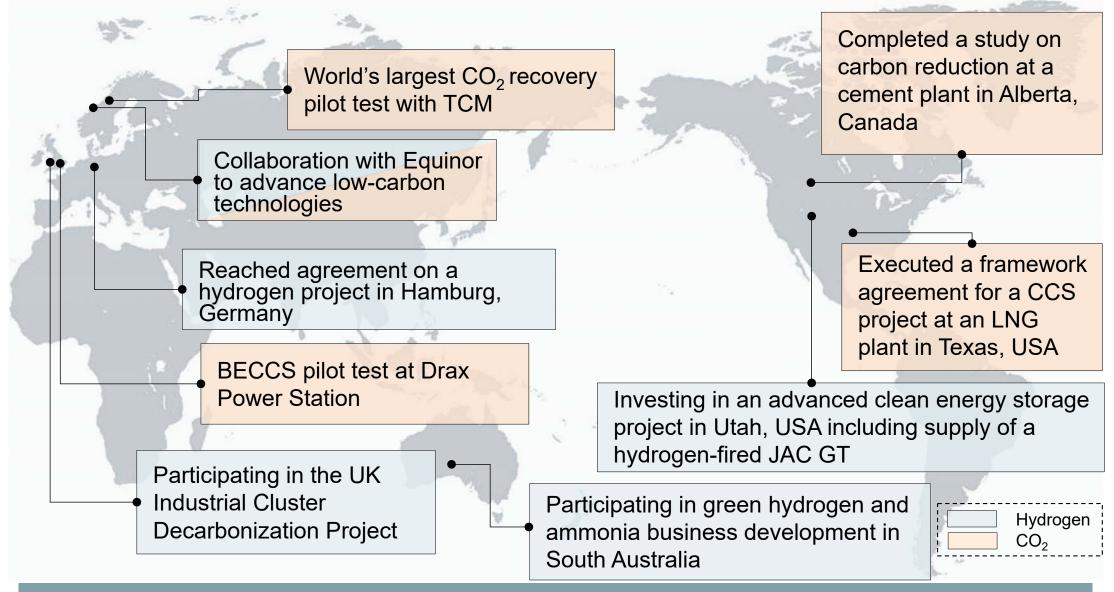


© MITSUBISHI HEAVY INDUSTRIES, LTD. All Rights Reserved.





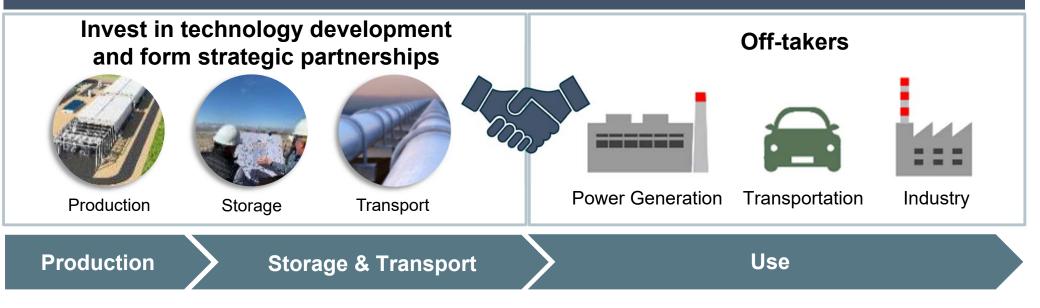
Engaging in projects in leading regions, advancing commercialization efforts





Participating in advanced projects in North America

Build a hydrogen solutions ecosystem by connecting hydrogen users with production, storage, and transport



Active projects

Advanced Clean Energy Storage: Developing a 1,000 MW energy storage facility

Intermountain Power Agency: Won order for 840 MW hydrogen-fired JAC-class GT

Entergy: Executed a Joint Development Agreement for hydrogen production, storage, and use



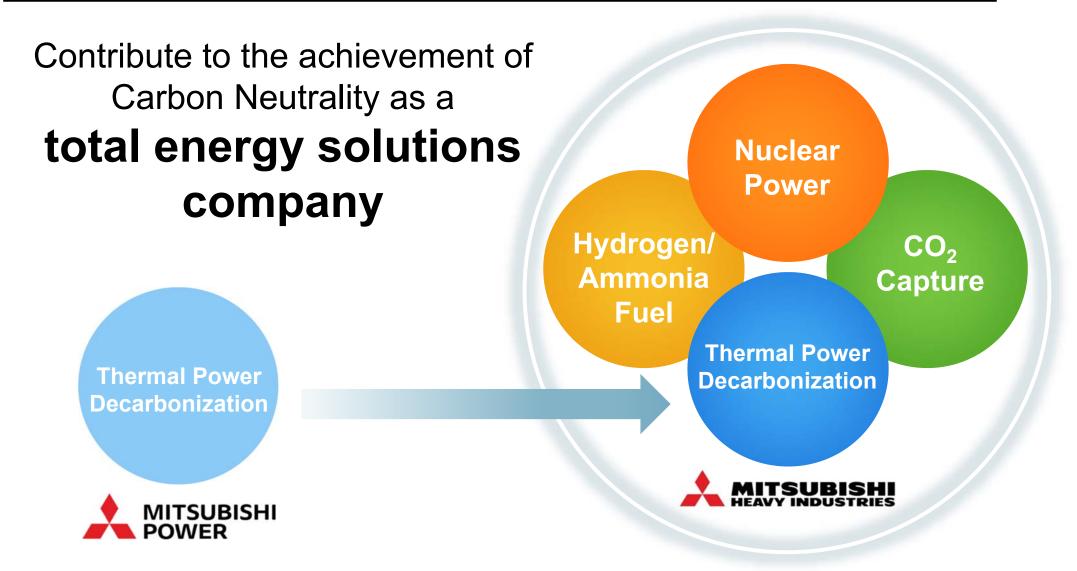
Build hydrogen and CO₂ solutions business scale in addition to decarbonizing existing infrastructure

Business Volume (Y-axis)	Social Impact	Strategy	
Hydrogen/CO ₂	Carbon-free fuels Capture and use remaining CO ₂ emissions	Leverage MHI strengths Form strategic partnerships Technical validation to commercialization	
Steam (Ammonia)	Decrease social burden by	Develop ammonia-fired boilers	
Power Decrease in new installations Transition to ammonia firing	utilizing existing assets	Innovate in maintenance	
(Ammonia/Hydrogen)		Develop and validate hydrogen- and ammonia- fired gas turbines Restart existing plants and construct SSFs Develop a next-generation light water reactor	
GTCC Transition to ammonia/hydrogen firing	Stable peaking power source		
Nuclear Proceed with plant restarts Power Ready for possible new installations	Carbon-free base load power source		
2021 203	30		

© MITSUBISHI HEAVY INDUSTRIES, LTD. All Rights Reserved.



Mitsubishi Power to be integrated into MHI (Oct 2021)





Strengthen MHI Group to build hydrogen and CO₂ solutions ecosystems

- Dynamically integrate MHI and Mitsubishi Power resources
- Rapidly advance decarbonization of the existing Thermal Power business in parallel with hydrogen and CO₂ solutions ecosystems efforts

Transform the Thermal Power business structure to focus on decarbonization

- Steam Power will take the following actions in the transition to decarbonization
 - Transform into an advanced maintenance and service business
 - Optimize production and increase competitiveness of steam turbines
- Consolidate functions from planning to execution in each business line, allowing streamlined organizations to improve operational flexibility

MOVE THE WORLD FORW>RD MITSUBISHI HEAVY INDUSTRIES GROUP

New Mobility & Logistics

© MITSUBISHI HEAVY INDUSTRIES, LTD. All Rights Reserved.

New Mobility & Logistics: Strengthening Solutions Business

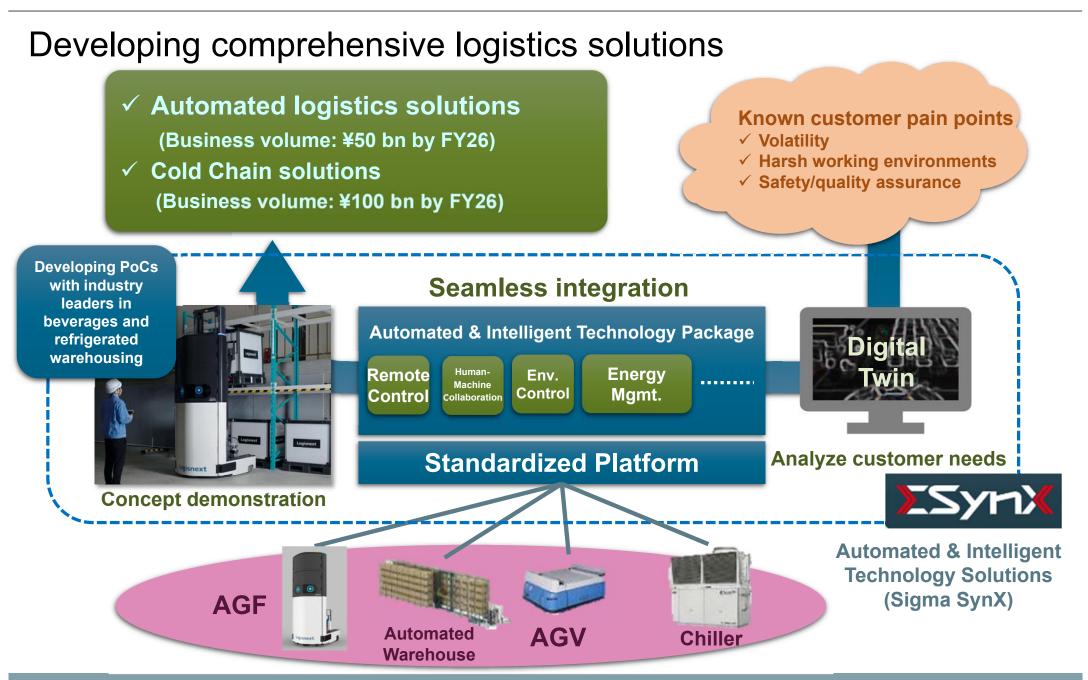


Provide integrated, autonomous, intelligent machinery systems while shifting from component sales business



PoC: Proof of Concept

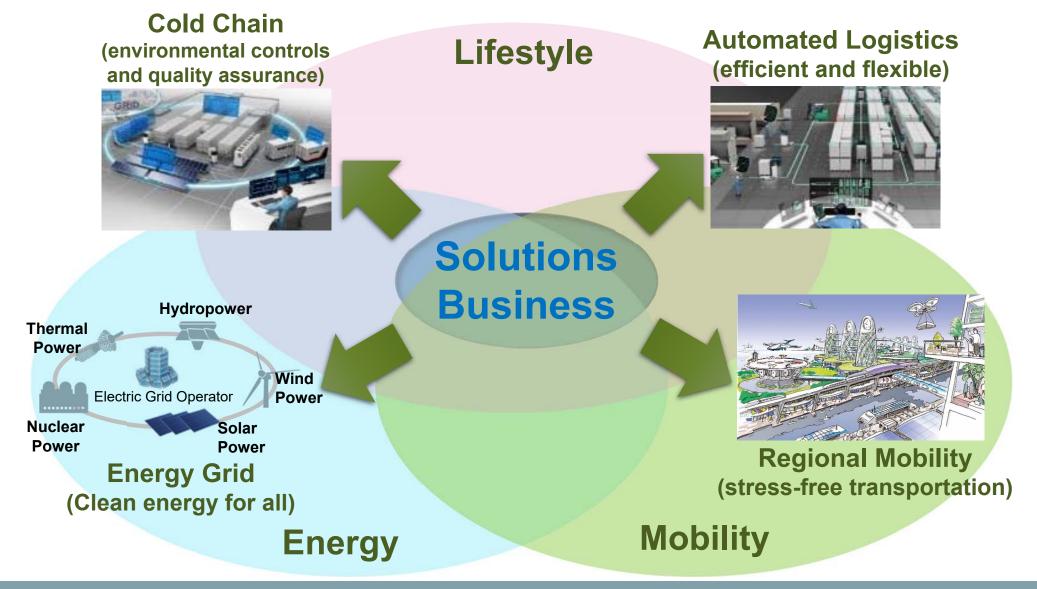
New Mobility & Logistics: Launching Logistics Solutions 🙏 MITSUBLE



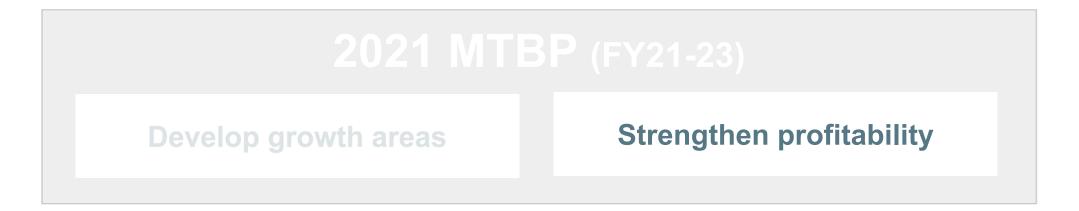
© MITSUBISHI HEAVY INDUSTRIES, LTD. All Rights Reserved.



Expand the solutions business to cover all product areas







Profitability Business profit margin 7% ROE 12%

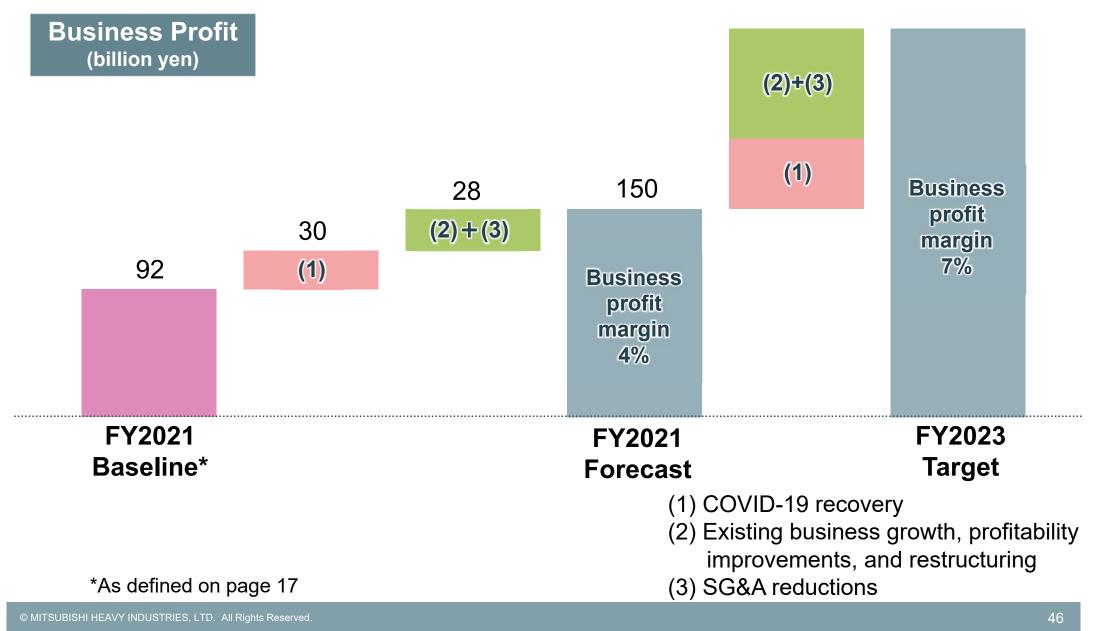
MOVE THE WORLD FORW>RD MITSUBISHI HEAVY INDUSTRIES GROUP

Strengthen Profitability

© MITSUBISHI HEAVY INDUSTRIES, LTD. All Rights Reserved.



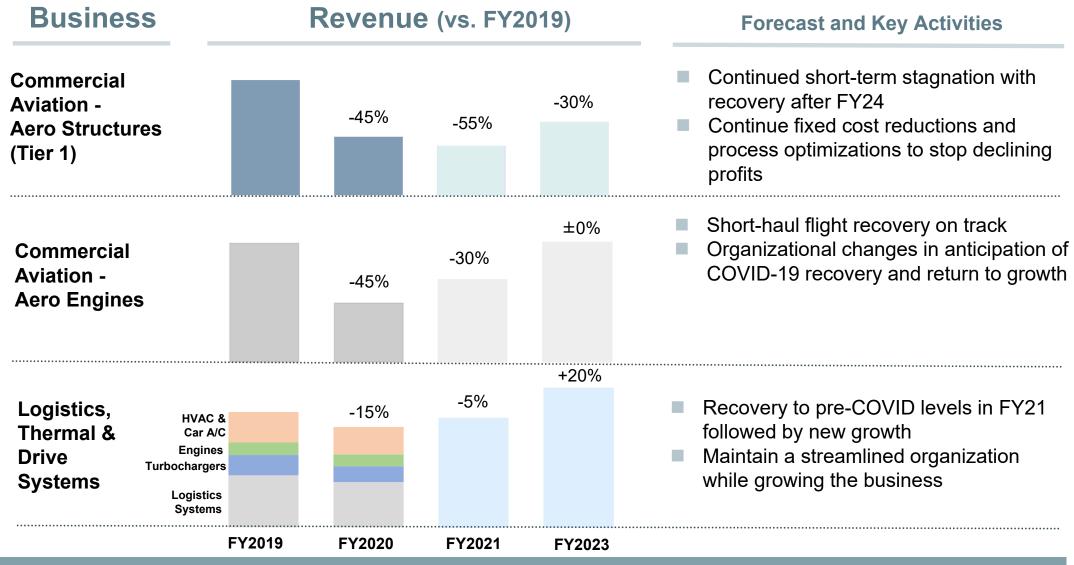
Strengthen profitability to achieve FY2023 targets



(1) COVID-19 Recovery



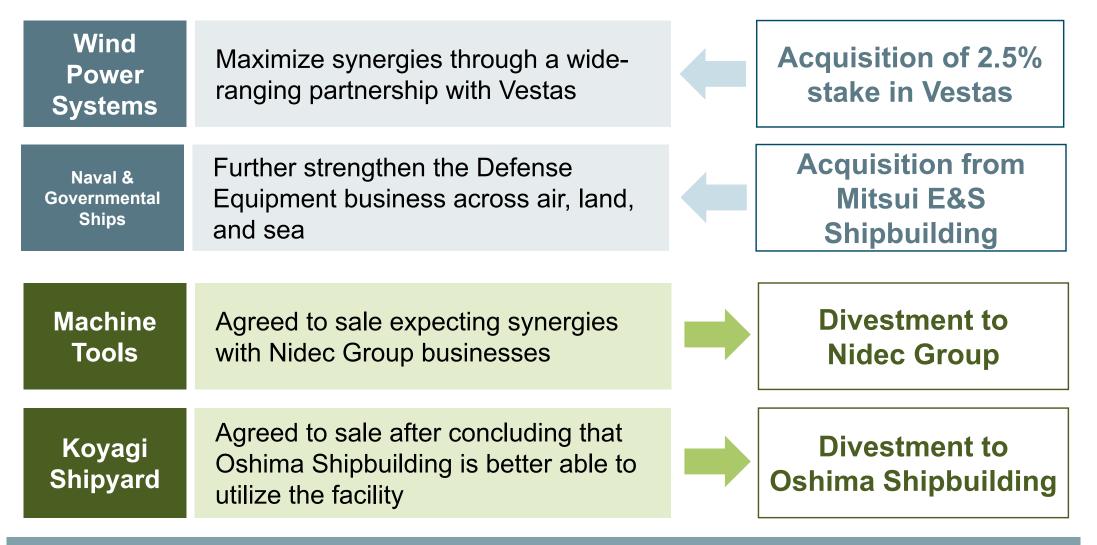
- Aero Engines and Logistics, Thermal & Drive Systems are recovering steadily and expected to return to pre-COVID levels by 2023
- Aero Structures business will take time to recover; manufacturing process optimizations to continue



(2) Existing Business Growth, Profitability Improvements, and Restructuring: Portfolio Optimization

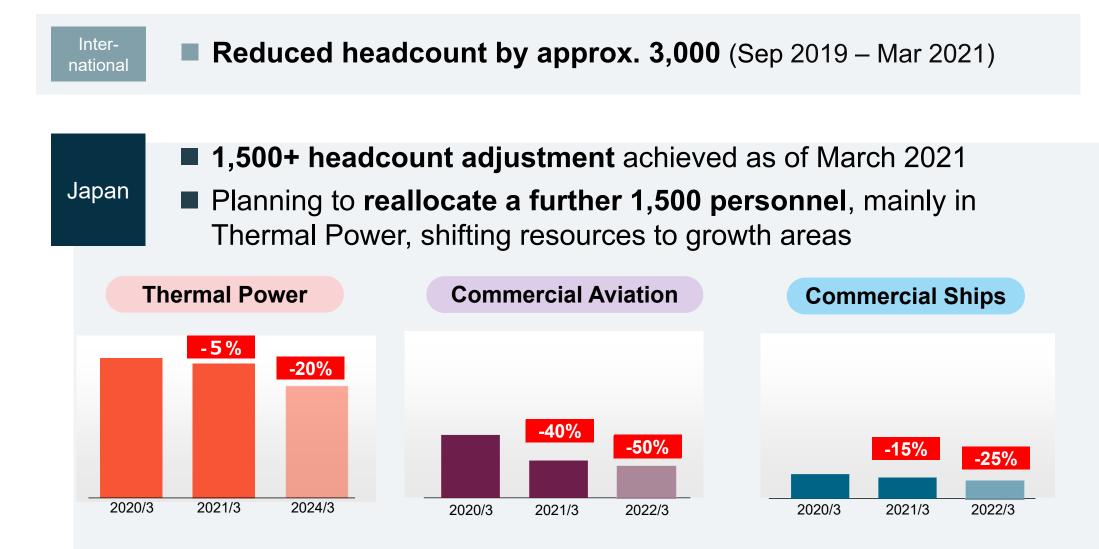


Executed the following transactions to optimize the business portfolio in FY2020
 Portfolio optimization to continue in FY2021 and beyond to strengthen profitability





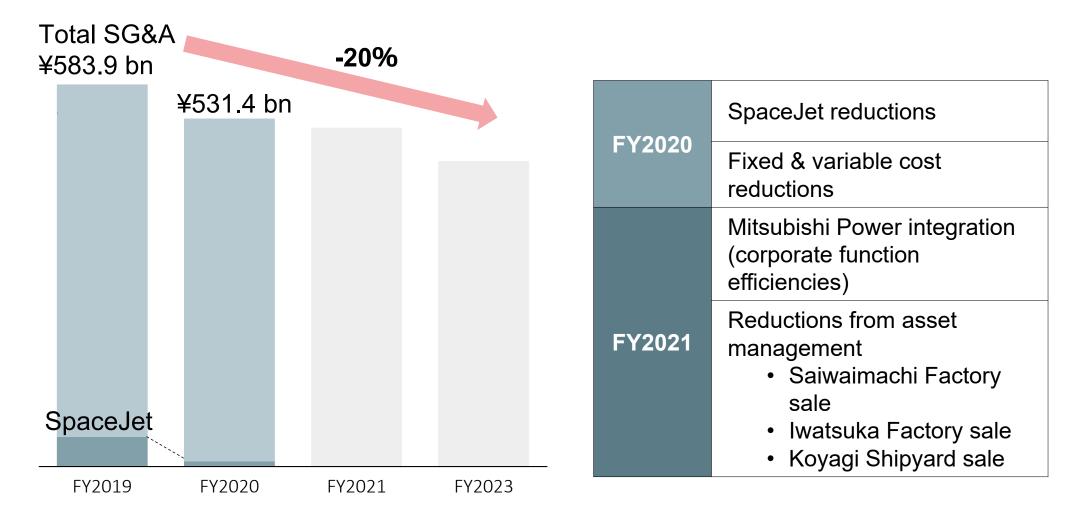






FY2020: Reduced SG&A by 52.1 billion yen (9%) vs. FY2019 levels

FY2021: Further reductions planned through integration of Mitsubishi Power and asset management



MOVE THE WORLD FORW>RD MITSUBISHI HEAVY INDUSTRIES GROUP

Social Responsibility and Community Engagement SDGs Initiatives

Social Responsibility and Community Engagement



Addressing humanity's problems through business



Fostering innovation through creative collaboration

Opened Yokohama Hardtech Hub to support startups



иконама

MHI Sports Challenge

Contributing to society with company-led sports activities while promoting the MHI Group brand





Yokohama Hardtech Hub (YHH)




- Incubating hardtech startups and facilitating efforts to innovate
- Opened in Oct 2020 at Honmoku Plant. 7 startups are active in the space. (Now accepting applications)

Large, open space for prototyping and testing

- Total floor space: 20,000 m²
- Fully equipped with power supply, compressed air, cranes, A/C, and WiFi







Development of coating materials for semiconductor manufacturing equipment parts

YHH Creative Collaboration Events

Raising creative collaboration awareness

- First YHH Creative Collaboration Event "The Reality of Manufacturing in the Space Sector and the Value of Creative Collaboration"
- Planning the next event



MHI promotes giving back to society, social responsibility, employee engagement, and brand recognition through our corporate sports activities



MOVE THE WORLD FORW>RD MITSUBISHI HEAVY INDUSTRIES GROUP

IV. Summary



- Surpassed profit forecasts in FY2020
- Accelerating Energy Transition initiatives as decarbonization efforts take off around the globe
- Integrate Mitsubishi Power into MHI and drive forward as a total energy solutions company
- Expand into new areas while shifting from component sales to solutions in the New Mobility & Logistics space
- Further increase profitability in FY2021, and gain a foothold for achieving FY2023 targets

MOVE THE WORLD FORW>RD MITSUBISHI HEAVY INDUSTRIES GROUP

V. Appendix A FY2020 Financial Results

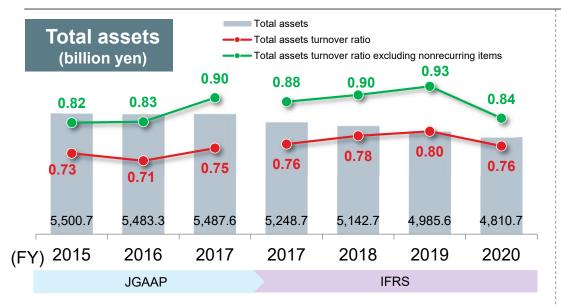


(einer yer)									
	C	order intak	e	Revenue		Revenue		Profit from business activities	
	FY19	FY20	YoY	FY19	FY20	YoY	FY19	FY20	YoY
Energy Systems	1,772.1	1,299.2	-472.9	1,590.2	1,546.0	-44.2	144.3	127.6	-16.7
Plants & Infrastructure Systems	739.9	575.2	-164.7	792.9	637.2	-155.7	25.5	-10.2	-35.7
Logistics, Thermal & Drive Systems	985.9	868.0	-117.9	990.1	860.3	-129.8	29.3	15.6	-13.7
Aircraft, Defense & Space	719.2	626.2	-93.0	704.9	702.1	-2.8	-208.7	-94.8	+113.9
Others	-48.5	-32.4	+16.1	-36.9	-45.7	-8.8	-20.0	15.8	+35.8
Total	4,168.6	3,336.3	-832.3	4,041.3	3,699.9	-341.4	-29.5	54.0	+83.5

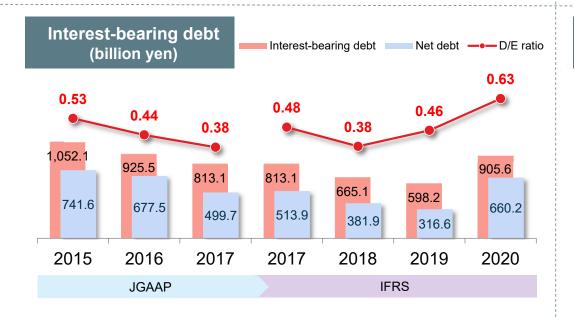
(billion yen)

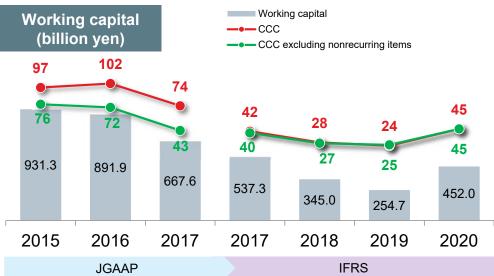
2. Financial Position





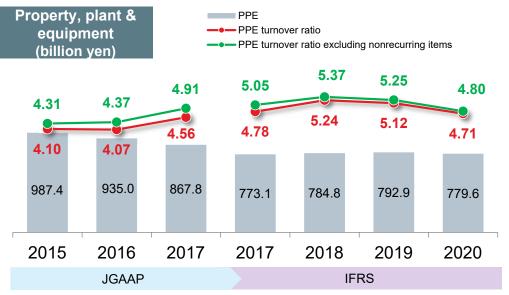
Total asset turnover ratio = Revenue / Total assets (average of beginning and end of period)



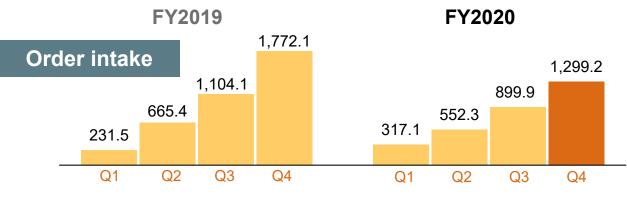


Working capital = Trade receivables (incl. Contract assets) + Inventories – Trade payables – Contract liabilities (Advance received)

CCC calculated based on segment working capital (including Advance received) and Revenue

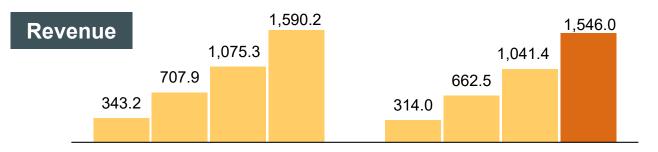


(billion yen; all figures cumulative totals)



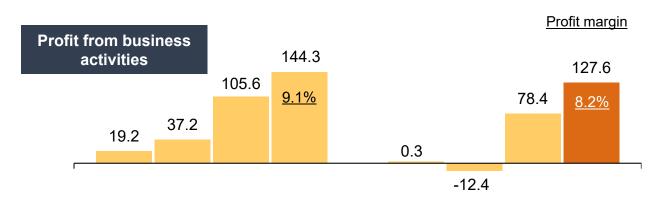
(Order intake for major businesses)

	FY2019	FY2020
GTCC	744.6	552.2
Steam Power	446.4	246.2
Nuclear Power	308.0	236.0



(Revenue for major businesses)

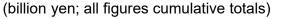
	FY2019	FY2020
GTCC	478.8	538.2
Steam Power	579.1	502.5
Nuclear Power	256.7	292.6



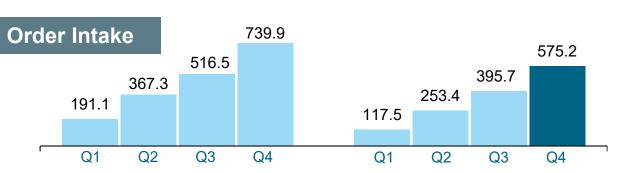
- Items with significant P/L impact:
 - ➢ Gain on MVOW share transfer (+¥83.1 bn)
 - Push-out of Thermal Power after-sales service work due to COVID-19 and Steam Power loss provisions (total -¥45.0 bn)
- Strong performance by GTCC and Nuclear Power contributed to revenue and profit generally in line with the forecast

3. FY2020 Financial Results by Segment Plants & Infrastructure Systems





FY2019



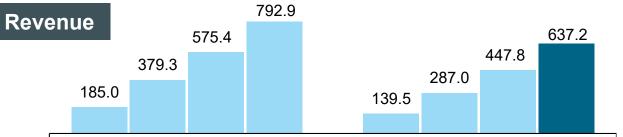
FY2020

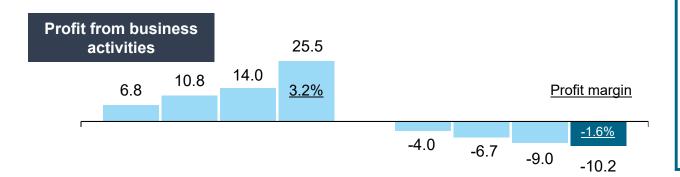
(Order intake for major businesses)

	FY2019	FY2020
Engineering	174.6	119.2
Metals Machinery	245.5	207.7
Machinery Systems	147.9	132.1

(Revenue for major businesses)

	FY2019	FY2020
Engineering	202.6	152.1
Metals Machinery	245.5	196.7
Machinery Systems	166.9	142.1



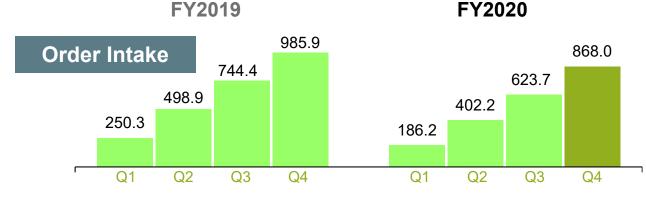


- Initial projections showed only minimal COVID-19 impact, however order intake decreased YoY due to slow contract negotiation progress
- Revenue decreased YoY due to construction delays in Engineering and Metals Machinery
- Finished at a loss due to the settlement of expenses for a completed international project and nonrecurring expenses such as restructuring costs

3. FY2020 Financial Results by Segment Logistics, Thermal & Drive Systems



(billion yen; all figures cumulative totals)

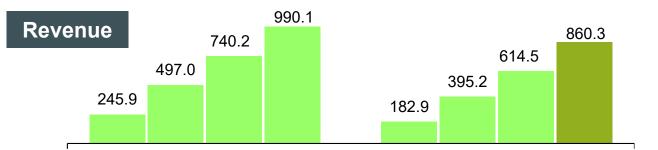


(Order intake for major businesses)

	FY2019	FY2020
Material Handling Systems	449.3	390.7
Engines & Turbochargers	286.2	243.3
HVAC & Car A/C	255.8	239.8

(Revenue for major businesses)

	FY2019	FY2020
Material Handling Systems	449.3	390.7
Engines & Turbochargers	283.4	239.9
HVAC & Car A/C	263.0	235.7





- Revenue recovered steadily in each quarter after 25% YoY downturn in Q1 due to COVID-19 impact
- After bottoming out in Q1, profit finished above forecast as a result of better than planned fixed cost reductions

3. FY2020 Financial Results by Segment Aircraft, Defense & Space

12.6

activities

9.4

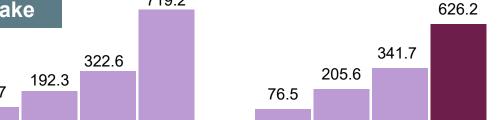


-29.6%

-208.7

-130.2

(billion yen; all figures cumulative totals) **FY2019 FY2020** 719.2 **Order Intake**



-62.0

-66.3

-77.1

Profit margin

-13.5%

-94.8

FY2019 FY2020 Defense & Space 493.8 487.5 Commercial aviation 225.3 138.7

	FY2019	FY2020
Defense & Space	474.2	524.4
Commercial aviation	230.6	177.6

- Aero Structures (Tier 1) revenue finished below the initial forecast after revenue recovery slowed due to market contraction after a resurgence of COVID-19 beginning in Q3
- Overall revenues from Aircraft, Defense & Space • remained at FY19 levels due to strong Defense & Space sales and contribution from CRJ, the acquisition of which was completed in Q1
- SpaceJet losses (including impairment of goodwill from CRJ acquisition) were ¥116.2 bn, within the range of the initial forecast





Gas turbine orders booked and contract backlog (units)

	FY2019	FY2020		
Heavy Duty	F12019	Year	Q4	
North America	7	4	-	
Asia	10	4	2	
EMEA	2	3	-	
Other regions	2	2	2	
Total	21	13	4	
Contract backlog	47	48		

Small & Mid-Size	FY2019	FY2020		
	F12019	Year	Q4	
North America	3	6	6	
Asia	2	-	-	
EMEA	6	-	-	
Other regions	-	-	-	
Total	11	6	6	
Contract backlog	13	5		

Commercial Aviation deliveries (units)

777	Q1	Q2	Q3	Q4	Tot.
FY2019	12	13	10	9	44
FY2020	3	10	7	4	24

777X	Q1	Q2	Q3	Q4	Tot.
FY2019	4	1	3	2	10
FY2020	3	3	0	1	7

787	Q1	Q2	Q3	Q4	Tot.
FY2019	43	42	38	43	166
FY2020	18	32	20	14	84

5. Reference Data



R&D Expenses, depreciation & amortization, and capital expenditures

	FY2018	FY2019	FY2020	FY2021 Forecast
R&D expenses	152.1	146.8	125.7	130.0
Depreciation & amortization	124.9	144.6	139.2	130.0
Capital expenditures	147.3	161.5	125.5	120.0

Cash flows

(billion yen)

(hillion yon)

	FY2018	FY2019	FY2020	FY2021 Forecast
Operating cash flow	404.9	452.5	-94.9	-
Investing cash flow	-161.8	-239.5	-182.2	-
Free cash flow	243.0	212.9	-277.1	0
Financing cash flow	-255.5	-204.4	-221.7	-

Interest-bearing debt, D/E ratio

	FY2018	FY2019	FY2020	FY2021 Forecast
Interest debt balance (billion yen)	665.1	598.2	905.6	900.0
D/E ratio	0.38	0.46	0.63	0.6

JPY/USD exchange rates

 FY2018
 FY2019
 FY2020
 FY2021 Forecast

 Revenue recognition rate average
 110.7
 108.7
 106.3
 110

 (Reference) Fiscal year end rate
 111.0
 108.8
 110.7



Revenue by Segment and Region (billion yen) **Energy Systems** 846.8 252.6 247.4 198.9 (55%) (16%) (16%)(13%) Plants & Infrastructure 337.1 134.8 99.1 65.9 Systems (53%) (21%) (16%) (10%) Logistics, Thermal & 312.5 211.2 162.0 174.3 **Drive Systems** (36%) (25%) (19%) (20%) Aircraft, Defense & 0.9 192.8 10.2 497.8 Space (71%) (0%) (27%) (1%) 1,600 0 200 400 600 800 1,000 1,200 1,400 1,800 APAC (excl. Japan) Americas **EMEA** 🗆 Japan

MOVE THE WORLD FORW RD MITSUBISHI HEAVY INDUSTRIES GROUP

VI. Appendix B 2021 MTBP Progress



Energy Systems

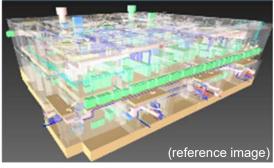
	FY2020 Achievements	Key Activities in FY2021
GTCC	New GTCC demonstration power plant completed at Takasago Works (T-Point 2)	Take back No. 1 GT market share and reduce costs Improve profitability
Steam Power	Profits decreased due to domestic project cost increases Established taskforce for decarbonization proposals	Accelerate transformation into an after-sales service-focused organization Grow industrial business with energy solutions
Nuclear Power	Progress on restart efforts for light water reactors and construction of Specialized Security Facilities and nuclear fuel reprocessing plant	Continue reactor restarts and construction of Specialized Security Facilities and the nuclear fuel reprocessing plant Expand development of next-generation reactors
Off-Shore Wind Power	Strengthened partnership with Vestas Launched MHI Vestas Japan	Begin marketing and business development of on- and offshore wind power within Japan
Aero Engines	Completed new Nagasaki Plant for combustor manufacturing	Strengthen in-house production capabilities and cost competitiveness with the new state-of-the-art plant
Compressors	Worked to grow after-sales services to stabilize and increase profits	Develop and grow global after-sales services operations

T-Point 2 Demonstration Plant Begins Operation



Facility for long-term validation of next-generation highefficiency JAC* class GTs, which were the first in the world to achieve inlet temperatures of 1,650°C *JAC: J-series Air-Cooled

Completed Specialized Security Facility (Nuclear Power)



Completed major equipment installation at Japan's first Specialized Security Facility for a nuclear power plant





MHIAEL's new Nagasaki Plant completed at Nagasaki Shipyard & Machinery Works



Plants & Infrastructure Systems

	FY2020 Achievements	Key Activities in FY2021
Commercial Ships	Marine SOx Scrubber Systems installed on 26 vessels	Strengthen maritime transport decarbonization and automation/electrification initiatives
Engineering	Received orders for carbon capture systems for a variety of CO_2 sources from customers in the U.S., Canada, and the U.K. (Basic design, pilot testing, etc.)	Strengthen carbon capture business and develop the decarbonization market
Metals Machinery	Grew sales for Endless Strip Production (ESP) equipment	Differentiate products through technological innovation with a focus on macro trends
Environmental Plants	Increased orders for life extension work on existing facilities	Increase orders for domestic projects
Machinery Systems	The first new models of box making and antiseptic filling machines entered service	Grow sales of new models and develop New Mobility businesses

DIA-SOx® Series




Completed installation of Marine SOx Scrubber Systems on 26 vessels of 3 classes

CO₂ Capture Test Equipment



Pilot testing of CO₂ capture equipment started at Drax Power Plant (U.K.)



Rizhao Steel (China) launches its fifth ESP plant with equipment supplied by Primetals



Logistics, Thermal & Drive Systems

	FY2020 Achievements	Key Activities in FY2021
Material Handling Systems	Strengthened organization by promoting PMI activities including restructuring and merger of distributors	Achieve growth in Engineering and Solutions businesses
Turbochargers	Responded quickly to rapid changes in demand in the consumer automotive market	Strengthen development of products for electric vehicles
Engines	Developed a 2 MW unit for data centers and other applications Began hydrogen engine development	Concentrate on core businesses Promote data center power source products for distributed generation in Southeast Asia
HVAC Systems	Improved development capabilities and received awards for the MSV2 series of high-efficiency, air-cooled heat pump chillers	Expand product lineup and sales network to meet local needs
Car Air Conditioners	Began cooperation with European turbocharger business Restructured manufacturing and supply organizations	Respond to customer needs by expanding product lineup

Q-ton Circulation



The MSV2 series high-efficiency, air-cooled heat pump chiller, which received the 2020 Agency for Natural Resources and Energy Commissioner's Award from the Energy Conservation Center, Japan

Hydrogen Engine




Joint research with the National Institute of Advanced Industrial Science and Technology achieved stable combustion with 100% hydrogen



Aircraft, Defense & Space

	FY2020 Achievements	Key Activities in FY2021
Aero Structures (Tier 1)	Took such actions as headcount reductions in reaction to a significant decrease in aviation demand Implemented emergency fixed cost reductions	Improve productivity and prepare for market recovery by promoting minimally-manned and automated technologies
SpaceJet	Paused SpaceJet development	Continue type certification documentation activities and assess possible program restart
Defense	Executed contract with the Japan Ministry of Defense to lead development of next-generation fighter jet Completed development of a new class of multimission frigate and launched the first two ships of this class, "Mogami" and "Kumano"	Strengthen organization for the development of the next- generation fighter jet Steady execution of continuous new class frigate construction Complete construction of "Mogami" and "Kumano" Launch third and fourth ships of this class
Space	Made progress in development of the H3 Launch Vehicle	Successfully launch the first H3 Launch Vehicle

Next-Generation Fighter Jet



Executed contract with the Japan Ministry of Defense to lead development of nextgeneration fighter jet

New Class Frigate



Launch ceremony for the new frigate "Mogami"

H3 Launch Vehicle



Progress in development of the H3 Launch Vehicle

©JAXA

2. Nuclear Power Contributions to Carbon Neutrality

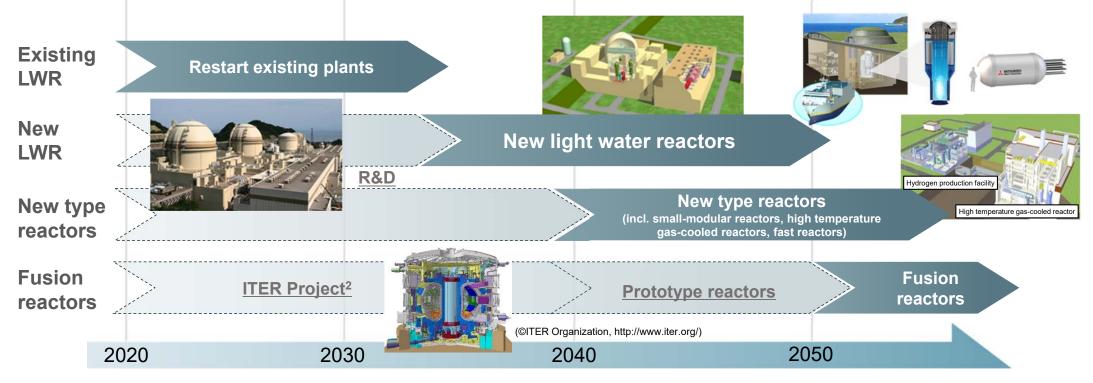
- Nuclear power is a carbon-free, large-scale, stable power source and is an important source of base load power including from the viewpoint of energy security. Nuclear power will continue to be essential for the achievement of Carbon Neutrality by 2050.
- Short-term as well as medium- and long-term development plans are under consideration for the continued use of nuclear power technology

Short-term: Restart existing plants (PWR, BWR). Build Specialized Security Facilities¹. Complete the nuclear fuel cycle.

Significantly reduce CO₂ emissions in the power sector with next-generation light water reactors.

Mid-term: Develop and commercialize small-modular reactors, high temperature gas-cooled reactors, and fast reactors to satisfy diversifying market needs

Long-term: Make nuclear fusion-the perpetual energy source of dreams-a reality



1 Specialized Security Facilities: Isolated, large-scale facilities used to safely shut down a reactor in the event of such security incidents as airplane strikes or terrorist attacks 2 ITER project: Large international project to realize experimental fusion reactor supported by governments (Japan, EU, US, Russia, China, Korea, India)

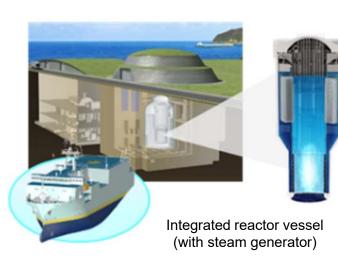
3. Future Nuclear Reactors: Meeting Society's Diversifying Needs 🙏 MITS

- Nuclear energy has **many potential uses** other than power generation, including heat utilization and energy sources for isolated areas including remote islands and space
- Pursuing development of new-type reactors to satisfy diversifying market needs

Small/Miniature Reactors (multi-purpose power source)

Develop mobile reactors to supply power to isolated, • remote areas, islands, and space

Small Light Water Reactors (for power generation or marine use)



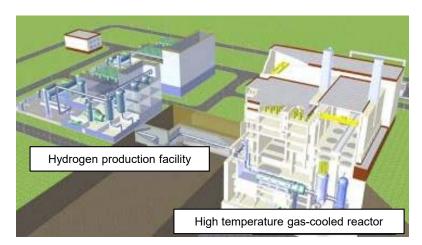
Miniature Reactors (container type) **Energy Security** Areas stricken by (energy storage) natural disasters MITSUBISH

Space



High Temperature Gas-Cooled Reactors (for hydrogen production)

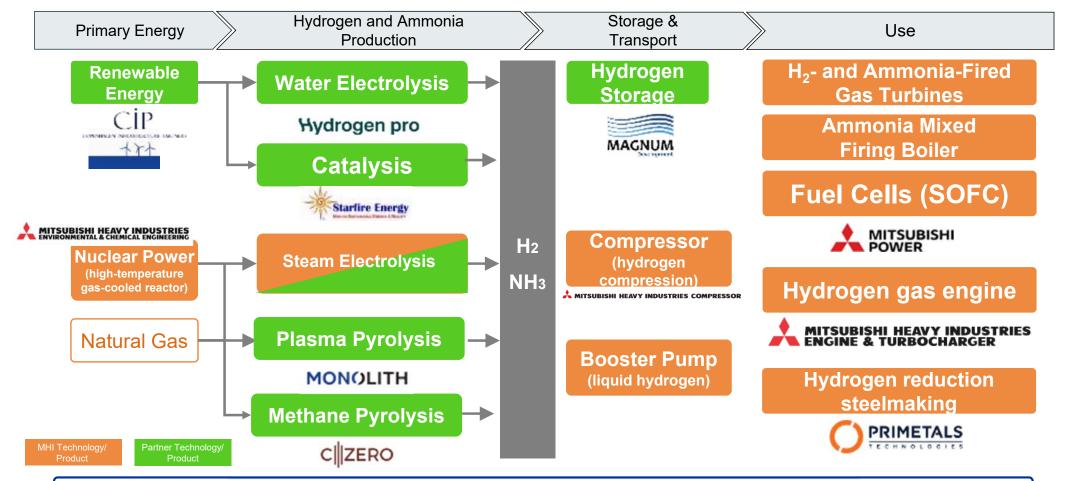
- Stably produces high volumes of hydrogen at temperatures of 900°C and above
- Prevent CO₂ emissions in steelmaking through hydrogen reduction



4. Green Hydrogen and Ammonia: Value Chain Initiatives



- Expanding the scope of activities including strategic partnerships in order to develop a market for green hydrogen and ammonia
- Participating in FEED activities and pursuing business feasibility studies in the lead up to commercialization using these technologies as a jumping off point

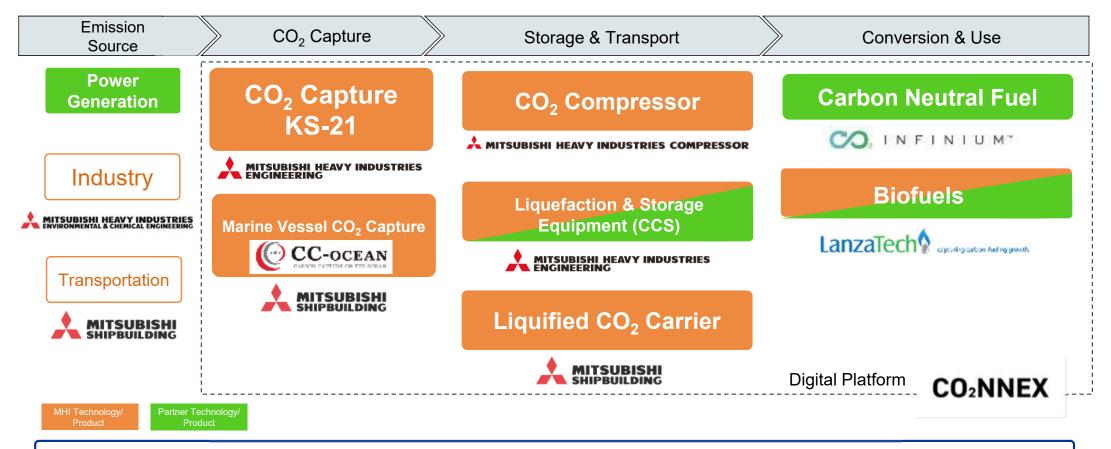


Participating in FEED* (including Australia, Germany, and U.K.)

*FEED: Front End Engineering Design, a precursor to EPC during which technical issues and cost estimates are considered



- MHI is growing the carbon value chain including carbon capture and storage with our proprietary technologies. We also boast the world's largest number of CO₂ capture installations.
- Interest from customers has taken off in recent years. Commercialization to follow successful validation in the field.



Participate in feasibility studies, Pre-FEED, and FEED

6. Technological Foundation to Support Growth Areas



Building a technological foundation to support growth areas and to promote innovation



Advancement of Basic Technologies & Creation of New Functions

Combustion test

- Hydrogen & ammonia combustion
- Thermal coating
- Testing of components and equipment
- Experimental measurement
- Flexible molding of composite materials
- Innovative design & manufacturing (AM)
- Mechanical, electrical, thermal and chemical coupled analysis



Multilayer integrated

molding of composite

materials

- Autonomous action & swarm intelligence
 Automated machine health
- checks
- Human-robot collaboration
- Diagnostic imaging

Swarm intelligence with multiple unmanned machines

- Encrypted controls
- Secure operation
- High-speed image processing

Initiatives Fostering Innovation

Innovation Laboratory

Develop cutting-edge, outside-the-box technologies R&D of innovative technologies that have a major impact on people's lives

Yokohama Hardtech Hub (YHH)

Make a space for creative collaboration where startups can make their ideas reality

Introduce Pivot Development

Develop faster than startups Explored over 500 research topics in FY2020

MOVE THE WORLD FORW>RD

